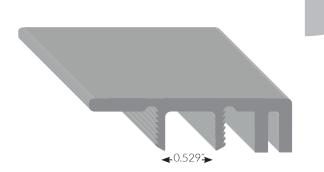
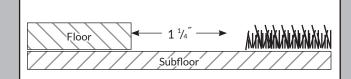


TRANSITIONINSTALLATION



Dimension: 1.5"w x 0.43"h

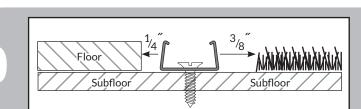


Install the flooring leaving a 1-1/4" gap between the two floor surfaces for the end cap installation.

WATERPROOF END CAP

Used to fill the gap between the floor and carpet, hearths or against sliding doors.

Used with floors ranging from 6-8mm height.



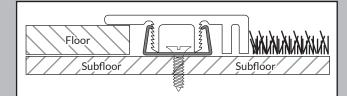
11111

Measure and trim to fit.

NNNN

Center the track between the flooring leaving a 1/4" spacing between the track and floor planks. Screw track to subfloor using included screws (or glue down with construction adhesive).

Surface: Wear resistant Core Material: Rigid PVC



Starting at one end, press the molding into the track inching along the length of the molding. It will NOT snap in all at once. You may also use a rubber mallet.